


Magswitch Technology, Inc. 8774 Yates Dr. Suite 140 Westminster, CO 80031 Magswitch.com.au 303-468-0662

Magswitch MagMount 600 P/N: 8100580

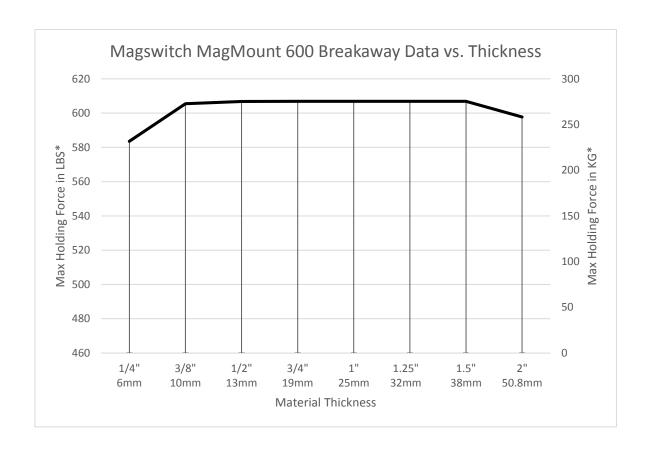
The Magswitch MagMount is a single lever operation switchable magnet that allows for easy movement and placement of a tool. The top mount magnets feature two magnets are ideal for supporting fixtures over a distance. The fixed bar magnet is for flat steel, the swivel bar magnet is for round or uneven shapes.

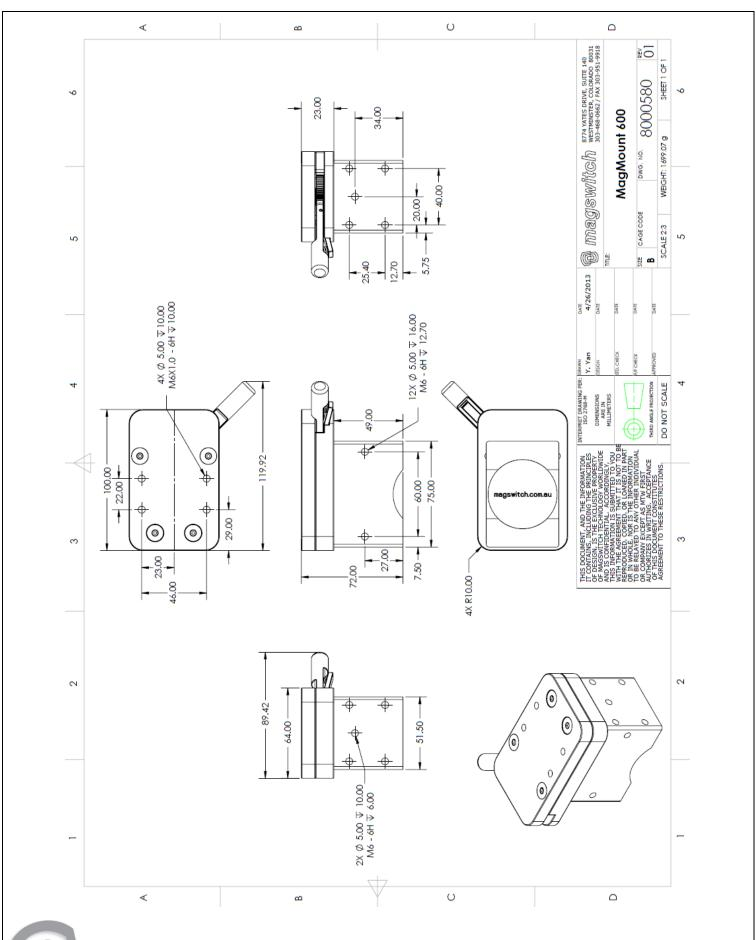
WARNING!
Do Not Operate Unless In
Contact With Ferrous Target

SPECIFICATIONS	
P/N: 810580 - MAGSWITCH MagMount 600	
Max Breakaway*	600 lbs/272 kg
Full Saturation Thickness	3/8" / 10 mm
2:1 Shear Working Load*	61 lbs/ 27 kg
Net Weight	3.3 lbs/1.5 kg
Overall Height	72 mm
Magnetic Pole Footprint	75mm x 51.5 mm



* Max Breakaway determined in laboratory environment on 2" thick SAE1018 Steel with surface roughness 63 micro inches. Many factors contribute to the actual breakaway force in each application. Always test the magswitch in each application before deployment. Refer to the magswitch information booklet for more information.







Part Number 110692 Revision Date: June 26, 2012